



IBASE COMPANY PROFILE

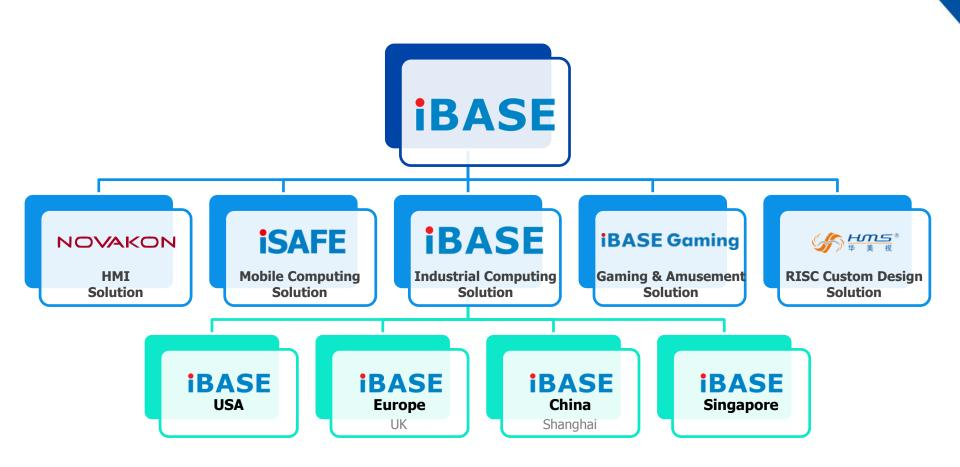
Company Snapshot

Profile			
Founded	February 2000		
Location	Taipei, Taiwan		
President	C. S. Lin		
Capital	NT\$1,085M (approx. US\$36.2M)		
Employee	560 (Worldwide)		
Stock Quote	TPEx 8050 (Since 2003)		
Global Operations	Taiwan(HQ), USA, UK, China, Singapore		
Core Activities	Design and Manufacturing Robust Industrial Computing Platforms		
Product Lineup	Industrial Motherboard Embedded and Stand-alone System Digital Signage Player Industrial Panel Computer Network Security Appliance Mobile Computing Solution (ISAFE) Gaming Solution (IBASE GAMING) HMI Solution (Novakon) RISC Custom Design Solution (HMS)		





IBASE Group





IBASE Strengths

Industrial PC Products ODM/JDM Services Manufacturing High Quality Product 100% Made in Taiwan **Design Capabilities One-Stop R&D Services Sanchung, New Taipei City ■ Experienced R&D in IPC Field Hsinchuang, New Taipei City** ■ H/W, S/W & Integration Capabilities

IBASE Manufacturing Site

Locations









ISO 9001

ISO 14001

ISO 13485







City

127,270 square-feet (11,824 m²)

Capacity

PCBA

45K/month, in-house 30K/month, subcontracted

Embedded System Assembly

20K/month, in-house 20K/month, subcontracted

Stand-alone System Assembly

1K/month, in-house



Advanced Manufacturing Facilities

At the **Sanchung Factory**



SMT LINES



DIP ASSEMBLY LINE



HOT-AIR REFLOW SYSTEM



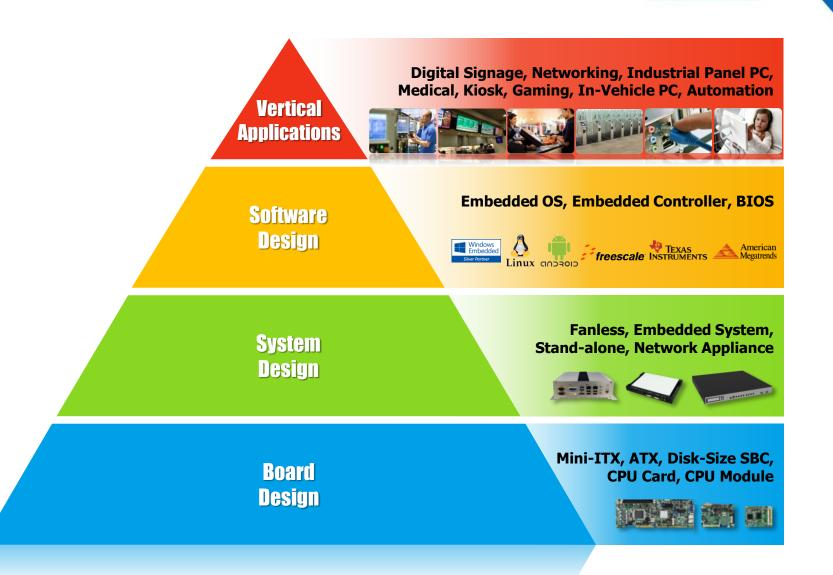
TOUCH UP LINE

Advanced Manufacturing Facilities

At the Hsinchuang Factory

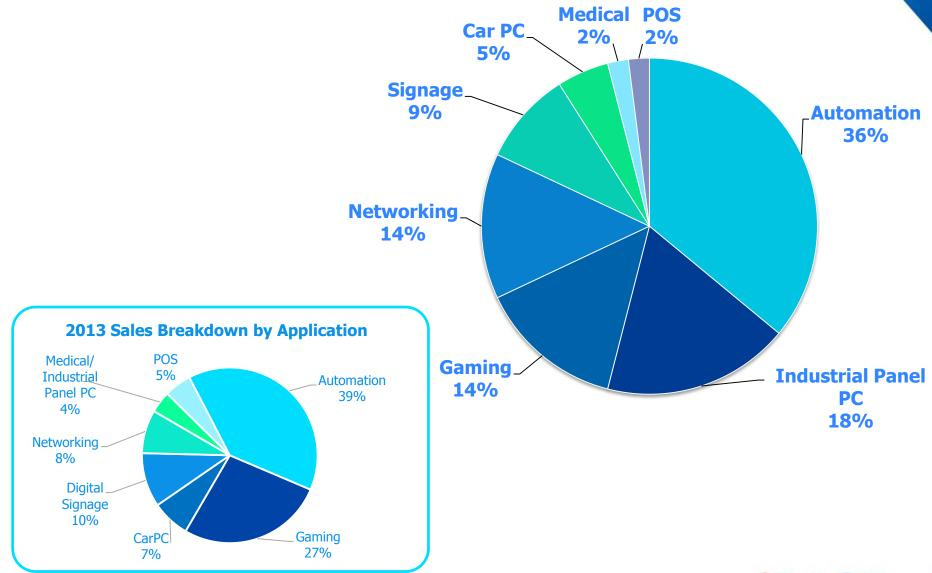


Solution Integration Services



2014 Sales Breakdown by Application

IBASE Group



Digital Signage







Kiosk







Automation






Transportation





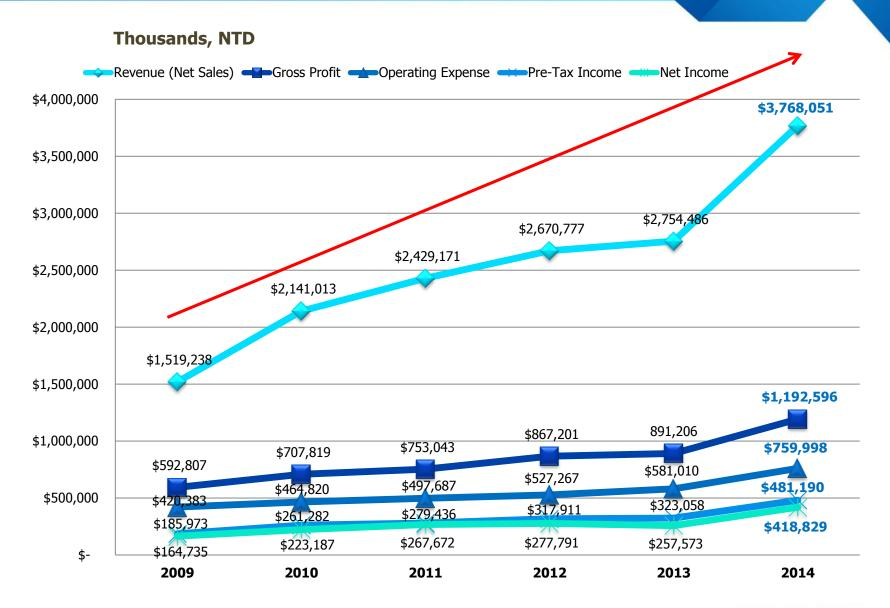


2015 Award Winning Products





IBASE Group Combined Numbers



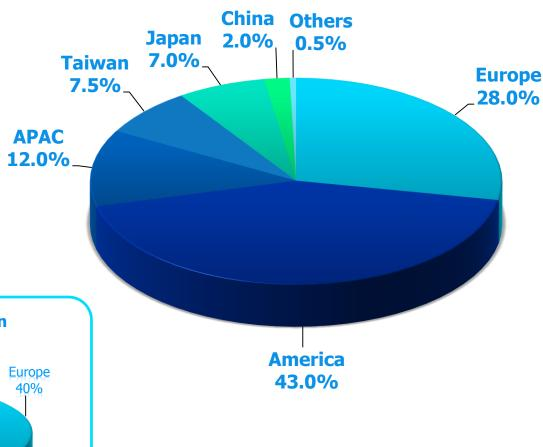
2014 v.s. 2013 Income Statement

Thousands, NTD

ITEM	2014	2013	DIFFERENCE
Operating Income	\$3,768,051	\$2,754,486	+\$1,013,565
Cost of Goods Sold	\$2,575,455	\$1,863,280	+\$712,175
Gross Profit	\$1,192,596	\$891,206	+\$301,390
Operating Expenses	\$759,998	\$581,010	+\$178,988
Net Operating Income	\$432,598	\$310,196	+\$122,402
Non-operating Income & Expenses	\$48,592	\$12,862	+\$35,730
Pre-Tax Income	\$481,190	\$323,058	+\$158,132
Income Tax Expense	\$62,361	\$65,485	-\$3,124
Net income	\$418,829	\$257,573	+\$161,256
Current Comprehensive Income	\$428,612	\$276,372	+\$152,240
EPS (NTD)	\$4.07	\$2.68	+\$1.39

2014 Sales Breakdown by Region

IBASE Group





Prospect for 2015



